

ICLED Business School

Career Development Program



Track 3: Module 2 - Researching Jobs Vacancies



At the end of this module, students should be able to:



Effectively research job vacancies, utilizing online resources and strategies to identify opportunities aligned with their skills and career goals.



Develop skills in crafting tailored job search queries to find relevant positions in various industries and sectors.



Evaluate and analyze job postings to determine their suitability and alignment with their qualifications and interests.



Gain knowledge to navigate job boards and company websites proficiently, enabling them to discover hidden job opportunities.



Leverage on networking platforms/events to uncover unadvertised job openings and connect with potential em ployers.

Understanding Your Career Goals



- Assessing Your Skills and Interests
- Identifying Your CareerObjectives
- Considering Industry and Company Preferences



Utilizing Online Job Boards



Top 10 Job Websites in Nigeria




- 1. MyJobMag
- 2. Jobs.delon.ng
- 3. HotNigerianJobs
 - 4. NGCareers
 - 5. JobGurus
 - 6. Jobberman
 - 7. Indeed.com
 - 8. Jobzilla
 - 9. JustJobsNG

10. Joblist Nigeria

Why Effective Research Matters



- Importance of targeted job search
- Aligning opportunities with skills and goals
- Maximizing chances of success



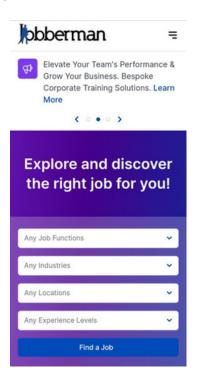
Online Job Boards and Platforms

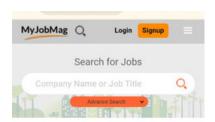


Activity: Students visit job sites below









Subscribe to FREE Job Alert

Fea	tured Jobs
	Teachers at Rubeth International School
	Credit Officer (Delta State) at Entourage
	Integrated Trust Limited
	Merchant Acquisition Associate at Jiji.ng
	Mobile Application Developer at Belyfted
	Limited
~	Material Engineer at TeamAce Limited

Networking Strategies





Beyond Job Boards

- Researching companies of interest
- Leveraging professional networks
- Uncovering hidden job opportunities

Networking Strategies



- Utilize LinkedIn and Other Professional Networks
- Join industry-specific groups and forums online to connect with professionals in your field.
- Engage in discussions, share insights, and build relationships that may lead to job
- -Attend virtual career workshops
- Participate in industry events or conferences, either in person or virtually



Exploring Industry-Specific Resources



-Join Professional Associations

- -Participate in industry events or conferences, either in person or virtually.
- -These events offer opportunities to meet professionals, learn about emerging trends, and potentially connect with hiring managers.
- -Attend industry-specific events, job fairs, and career expos to meet potential employers and expand your professional network.
- -Prepare an elevator pitch and bring business cards to make a memorable first impression.



Maximizing LinkedIn for Job Search



- Creating a professional LinkedIn profile is an essential part of the job search process. It maked it easier for recruiters to find you.
- On LinkedIn you can share relevant details about your experiences, skills, and accomplishments.
- Ask for recommendations Reach out to previous colleagues, supervisors, or mentors and request LinkedIn recommendations or references. Positive reviews can enhance your credibility and make a strong impression on potential employers.



Utilizing Recruitment Agencies



- -Benefits of Working with Recruitment Agencies
- -How to Find and Approach Recruitment Agencies
- -Understanding the Recruitment Process



Utilizing Recruitment Agencies





Contact recruitment agencies that specialize in your industry. They often have access to exclusive job opportunities and can help match you with suitable positions.

Customizing Application Materials





- Tailoring Resumes and Cover Letters
- Highlighting Relevant Skills and Experiences
- Personalizing Applications for Each Opportunity

Customizing Application Materials



Tailor your application to each job

Don't send the same boilerplate cover letter and
cv to every job you apply for — you won't get
away with it.

Big companies use applicant tracking systems to sift through applications and weed out candidates who don't fit what the algorithm's looking for.

Customizing Application Materials



Use key words in job description in your CV and cover letter!

Look closely at the job description and see what desired skills they list. Make sure you highlight the ones you share on your resume so you don't fall through the cracks. Adjusting the phrasing of these skills or accomplishments to match the job's requirements will help your application land on top.

Interview Preparation Tips



- -Researching Companies
 Before Interviews
- -Understanding Job Descriptions and Requirements

- Preparing Questions to Ask Interviewers





Tell me about yourself?



Sure. I have a background in [mention your relevant experience], and I'm particularly passionate about [mention something related to the job]. In my previous role at [previous company], I [briefly describe your role and achievements]. I'm excited about the opportunity here because [mention why you're interested in this job/company].



What are your strengths?



One of my strengths is [mention a relevant strength, like 'problemsolving']. For example, in my previous role, I was able to [describe a situation where you used this strength and achieved a positive outcome]. I also pride myself on [mention another] strength, like 'attention to detail'], which has helped me [provide an example of how this strength benefited your work].



What is your greatest weakness?



I would say my greatest weakness is Imention a weakness that isn't critical for the job, and show how you're working to improve it]. For instance, I used to struggle with [mention the weakness], but I've been actively taking steps to improve. For example, I [describe what you've done to overcome this weakness, such as taking a course or seeking mentorship].



Why do you want to work here?



I want to work here because Imention something specific about the company, like its values, products, or culture] aligns perfectly with my own values and interests. I've been following [company's name] for a while, and I'm impressed by [mention something impressive about the company, like recent achievements or innovationsl. I believe I can contribute my skills in [your skills or experience] to help [company's goal or mission].



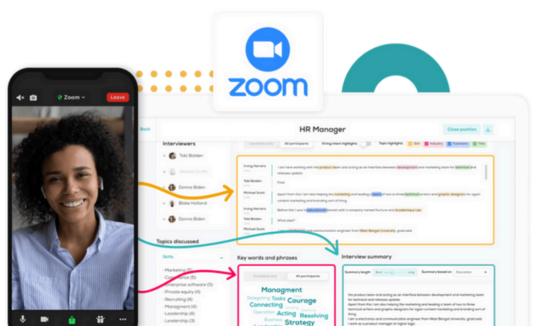
Tell me about a challenge you faced at work and how you overcame it?



Certainly. In my previous role, we were faced with [describe the challenge, like a tight deadline or a complex project]. To overcome this, I [explain the steps you took to tackle the challenge, such as collaborating with team members, prioritizing tasks, or seeking advice]. As a result, we were able to [mention the positive outcome, such as completing the project on time or finding an innovative solution).

How to Prepare For a Virtual Interview





One main reason recruiters are opting for video job interviews is the convenience and efficiency it offers in the hiring process, especially for remote or geographically diverse candidates.

How to Prepare For a Virtual (Video) Interview



In most cases virtual job interviews are via video, sometimes it could be via audio.

- 1. Test Your Technology: Ensure your internet connection, camera, microphone, and any necessary software (like Zoom or Skype) are working properly. Also be sure the place isn't dark. Face the window or light.
- l 2. Choose a Quiet Location: Select a quiet, well-lit space for the interview to minimize distractions and make sure your background is tidy and professional.



How to Prepare For a Virtual (Video) Interview



- 3.Dress Professionally: Dress as you would for an in-person interview. This helps you feel confident and presents a professional image.
- 4. Practice with Mock Interviews: Familiarize yourself with common interview questions and practice your answers. Consider doing mock interviews with a friend or family member.
- 5. Prepare Your Environment: Have a copy of your resume, the job description, and any notes you need nearby. Also, ensure good lighting and a clutter-free background.



Interview Preparation Tips



Follow-up after interviews
Send a personalized thank-you note or email within 24 hours of the interview. Express your gratitude for the opportunity and reiterate your interest in the position.



Conclusion



- Recap of Key Strategies for Researching Job Vacancies
- Encouragement to Stay
 Persistent and Proactive in
 Job Search
- Contact the Office of Career Development Services (OCDS), University of Lagos (UNILAG) for career counseling.



Conclusion



Office of Career Development Services (OCDS), University of Lagos (UNILAG). The staff has knowledge about various vacancies, job fairs and skillbuilding workshops that could be of great help to you. The OCDS also offers resume assistance to create a great one for you besides guiding you at every step of the way.



QUESTION PLEASE